2 perceiving persons

Social Cognitive Neuroscience Approaches

Curtis D. Von Gunten, Bruce D. Bartholow, and Hannah I. Volpert

Person perception is concerned with one person's (i.e., a perceiver's) attempts to understand what another person (i.e., a target) is really like inside (see Jones, 1990). Person perception is fundamental to virtually everything we do as a social species, in that our ability to engage with our world requires that we be able to understand efficiently and accurately whether others mean us harm, under what conditions we can expect their assistance, and whether our basic schemas for social interaction are appropriate. In this effort, perceivers are at the same time both optimistic and cynical—we often generally expect others to have positive dispositions (see Cacioppo, Gardner, & Berntson, 1997), while at the same time being dubious of others' true nature, particularly if they initially confirm our positive expectations (Vonk & Van Knippenberg, 1994).

The act of person perception involves numerous, interrelated processes unfolding over time. It can be considered at the individual or group level. It can be influenced by a host of situational and dispositional factors. It is beyond the scope of this chapter to consider all such variables. Instead, we will restrict this review to research in which some aspects of person perception have been investigated using measures and methods derived from cognitive neuro-35 36 science, focusing in particular on research using event-related brain potentials (ERPs) and, to a lesser extent, functional magnetic resonance imaging 37 (fMRI). Before proceeding, we first present a brief overview of the theory and 38 39 methods of ERP and fMRI. Our focus on these two methods does not 40 imply that other psychophysiological measures are not useful for the study of person perception; rather, these methods simply have been the most commonly 41 42 used to date.

Neural Measures Used in Person Perception Research

Researchers interested in characterizing brain responses involved in a host of social psychological phenomena have a number of options available to them. Ideally, the decision concerning which measure(s) to use-and, critically, whether or not to use any measure of brain activity at all-is driven by the specific questions one wishes to address and the utility of such measures for addressing them (see Harmon-Jones & Beer, 2009). Indeed, it is important to keep in mind that nearly everything we know about person perception has been learned without the use of any neural measures whatsoever, and researchers would do well to consider whether their hypotheses can be addressed just as easily using behavioral and/or self-report measures alone, rather than complicating their design by adding a neural measure (see Amodio & Bartholow, 2011). Assuming a neural measure will add value to a given line of research, a number of additional considerations will help to determine which measure is most appropriate. For example, when a hypothesis concerns how quickly mental operations unfold, a measure that can adequately represent the mental operations in question in a temporally sensitive way should be chosen. The ERP is an excellent choice for addressing such questions.

The ERP is an electrical potential generated by the brain in response to a specific event, such as the presentation of a stimulus or the delivery of a response. Berger (1929) first demonstrated that it is possible to measure electrical activity generated from within the living human brain, a form of measurement known as the electroencephalogram (EEG). The continuous recording of EEG (e.g., during a psychological task) measures changes in patterns of brain voltage over time (for more information on the EEG, see Harmon-Jones & Peterson, 2009). When measured in the context of an experimental task involving specific stimulus and/or response events, it becomes possible to examine portions of the EEG that reflect neural responses uniquely associated with those events, at a millisecond (ms) level of temporal resolution. This event-related EEG response comprises the ERP.

Physiologically, ERPs represent the summation of post-synaptic electrical potentials generated by populations of synchronously active, primarily cortical neurons (see Coles & Rugg, 1995). Psychologically, ERPs represent information-processing operations instantiated by a stimulus or response event. The ERP waveform is composed of a series of positive and negative voltage deflections often referred to as components (see Figure 2.1). Although specific ERP components are often described as reflecting a particular information-processing operation, it is likely that any given ERP component represents numerous, simultaneously occurring processes (Fabiani, Gratton, & Federmeier, 2007). In general, the amplitude of a given ERP component represents the extent to which those operations are engaged by a stimulus or response event, and the latency of the component is thought to index the time needed to carry out those operations.



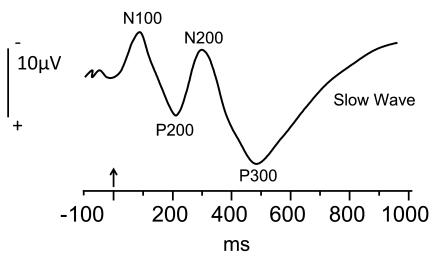


FIGURE 2.1 A Schematic Representation of an ERP Waveform Elicited by a Novel Visual Stimulus.

Note: The representation shows the waveform's voltage (in microvolts; μV) by time (in ms) function. The vertical arrow on the timeline represents the moment of stimulus onset. The positive and negative deflections in the waveform represent typical ERP components, named here according to their polarity ("P" for positive and "N" for negative) and the approximate post-stimulus time of their peaks. Note, however, that this temporal naming convention is based on broad generalities and often does not conform to observed peak latencies. Note, also, that negative voltages are plotted "up" (i.e., above zero microvolts) on the Y axis, following electrophysiological convention.

The largest limitation to ERPs is their poor spatial resolution (though neural sources of ERPs can be estimated; see Huizenga & Molenaar, 1994). In contrast, fMRI is ideally suited to determining which neural structures are engaged by particular stimuli. As it is most commonly used, fMRI provides an indirect measure of the amount of neural activity occurring in various brain structures by measuring the increase in oxygenated blood flowing to those structures. Functional magnetic resonance imaging scanners contain powerful electromagnets that manipulate and detect differences in magnetic signals given off by oxygenated and deoxygenated hemoglobin carried in the blood, resulting in the blood-oxygen-level dependent (BOLD) signal. Areas with higher levels of oxygenated hemoglobin have a high BOLD signal, which is indicated by a brighter image, compared to areas with lower levels of oxygenated hemoglobin (Hyder, Shulman, & Rothman, 1998). Relevant to experimental psychology paradigms, the amount of oxygenated blood in an area of the brain and the rate at which it changes can be used as a corollary of the amount of neural activity occurring in that area, and therefore the extent to which that neural structure is involved in the information-processing operations elicited by the

Perceiving Persons 13

experimental paradigm. Because of a delay in the hemodynamic response (about 4–6 seconds post-stimulus), fMRI is not very temporally precise and therefore is not useful for investigating temporal relationships among rapidly unfolding neurocognitive processes.

ERP and fMRI Studies of Person Perception

Basic Processes

Although there is no widely accepted method of categorizing and organizing psychological processes, here we have organized the mental operations of interest to person perception roughly in terms of their logical priority at first sight. We begin with face processing—a major determinant in recognizing an object as a person in the first place—and proceed through more "complex" processes, such as placing a person within socially relevant categories, inferring personality traits from behaviors, and the consequences of such processes for ongoing interactions. While levels of processing are at least partially separable at a conceptual level, it should be acknowledged that at an empirical level they may overlap. In fact, cognitive neuroscience provides an additional instrument for "lumping and splitting" (Boles, 2000) psychological processes, and as will become clear, has provided useful information regarding the separability of these processes, including the extent to which they share neurological substrates and occur in a causally linear sequence.

Face Perception

The most important source of information relevant for person perception is the human face. Faces occupy a unique status among social stimuli in that they rapidly convey large amounts of information relevant to social exchange, including a target's specific identity, the social groups to which the target belongs (i.e., social categorization), cues to a target's desirability for mating (i.e., attractiveness; general health), and what the target might be thinking or feeling (i.e., attention, motivation, and emotion). People need only milliseconds to extract this kind of critical social information from faces (see Ambady & Rosenthal, 1992) and to make decisions concerning social interaction, such as with whom to cooperate (Zebrowitz & Montepare, 2008), who is incompetent (Willis & Todorov, 2006), and who is likely to be aggressive (Bar, Neta, & Linz, 2006).

There is a vast literature on the cognitive neuroscience and neuropsychology of face perception and face processing (e.g., Atkinson & Adolphs, 2011; Haxby, Hoffman, & Gobbini, 2000), which we can mention here only briefly. Studies of face perception using ERP have identified a negative-going component, typically peaking around 170 ms following face onset and largest at lateral, occipito– temporal scalp locations, known as the N170 (see Figure 2.2). The N170 is

14 Von Gunten, Bartholow, & Volpert

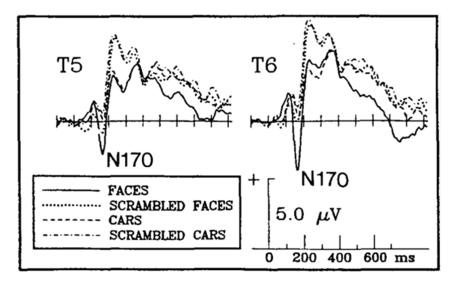


FIGURE 2.2 ERPs, Measured at Temporal–Parietal Electrodes on the Left (T5) and Right (T6) Sides of the Scalp.

Source: Adapted from Bentin, Allison, Puce, Perez, & McCarthy, 1996; copyright The MIT Press. Used with permission.

Note: ERPs elicited by faces and cars shown either intact or with their visual elements scrambled. The intact face stimuli elicited much larger N170 amplitudes than did any of the other stimulus types.

especially sensitive to faces relative to familiar non-face stimuli, such as hands, cars, and houses (Bentin & Deouell, 2000), and is believed to reflect early structural encoding of faces (Eimer, 2000). The N170 emanates from a network of posterior cortical regions near and including the fusiform gyrus (Deffke et al., 2007; Haxby et al., 2000). The N170 component is of special interest for person perception research because it presumably reflects the initial process of recognizing that an object is a conspecific (member of the same species) (Pascalis, de Haan, & Nelson, 2002)—the earliest stage of social perception. Despite relatively limited spatial specificity relative to fMRI, measuring the N170 has some notable advantages in that the temporal resolution of EEG can distinguish initial face encoding from later more elaborative processing. Moreover, recent evidence also suggests that the N170 is sensitive to higher-level social or motivational factors (Ofan, Rubin, & Amodio, 2014; Ratner & Amodio, 2013), suggesting that top-down processes play a role within 200 ms of seeing a face.

Social Categorization

The human mind seems spontaneously to place objects, including other people,
into categories (Mervis & Rosch, 1981). It has long been assumed that people

Perceiving Persons 15

1

2

3

4

5

6

7

8 9

0

11

12

13

14

15

16

17

18

19

20

21

22

23

24

25

26

27

28

29

30

31

32

33

34

35

36

37

38

39

40

41

42

43

are categorized for the same reason that anything else is—because categorization provides an efficient way to make available a host of expectations and assumptions regarding another person, thereby facilitating decision-making (see Fiske & Neuberg, 1990). Social categorization is thought to take place automatically, occurring without the perceiver's intention or effort (see Brewer, 1988). In most behavioral research, categorization is inferred indirectly from various judgment biases that demonstrate the activation of stereotypes or affect linked to social categories (see Macrae & Bodenhausen, 2000), or from the speed with which various categories can be identified (see Zarate & Smith, 1990). Such research is limited by the fact that a single, static outcome (e.g., reaction time) is measured, which itself stems from multiple underlying mental operations that remain hidden.

Fortunately, ERPs provide an excellent tool for understanding social categorization as it unfolds over time, particularly in terms of the potential separability of sub-processes and their contributions to overt category judgments. For example, ERPs have been used to understand the so-called other race effect (ORE), in which individuals from the perceiver's racial ingroup are recognized more quickly and accurately than individuals representing other racial categories (see Meissner & Brigham, 2001). One popular account of the ORE focuses on perceptual expertise. Since same-race (SR) faces typically are encountered more often than cross-race (CR) faces, perceivers theoretically have more expertise in processing faces from their own racial category. This frequency difference is thought to confer a configural or holistic processing advantage (i.e., processing emphasizing the relations among features of a stimulus; see Maurer, Le Grand, & Mondloch, 2002) for SR relative to CR faces, which must be processed using featural information (i.e., processing which emphasizes the individual features of a stimulus independently of their interrelationships; see Rhodes, Brake, Taylor, & Tan, 1989).

Given the N170's association with configural or holististic processing, researchers have used it to examine the perceptual expertise account of the ORE. One approach has been to investigate the face inversion effect (FIE; see Yin, 1969) to SR and CR faces, which refers to the deficit in facial recognition for faces presented upside-down, compared to both other inverted objects and to non-inverted faces. Studies investigating upright and inverted SR and CR faces using N170 have shown a larger FIE for SR faces relative to CR faces (see Caharel et al., 2011). Moreover, Montalan et al. (2013) found that the N170 difference between SR and CR faces progressively diminished as a function of face rotation away from an upright orientation, such that, at full inversion (i.e., 180 degrees), when both SR and CR faces are expected to be processed in a feature-specific manner, the ORE was absent. These findings suggest that the ORE may be a product of SR faces being processed in a more configural manner than CR faces, generally supporting a perceptual expertise account of the ORE.

16 Von Gunten, Bartholow, & Volpert

1

2 3

4

5

6 7

8 9

0

11 12

13

14

15

16

17

18

19 20

With regard to upright faces alone, N170 research using SR and CR faces has been inconsistent, with some researchers reporting an increase in N170 amplitude to SR faces (Ito & Urland, 2005), while others have reported an increase in the N170 to CR faces (Walker, Silvert, Hewstone, & Nobre, 2008) or no sensitivity of the N170 to race at all (Caldara, Rossion, Bovet, & Hauert, 2004). Some have attributed these variable results to differences in experimental task goals (e.g., individuating versus categorizing faces). To investigate this possibility, Senholzi and Ito (2013) examined the influence of race on the N170 by instructing participants to attend either to the race of facial stimuli or to the unique identity of the faces. When participants attended to race, N170s were larger to SR than CR faces; but the opposite pattern emerged when participants attended to faces in an individuating way. In the individuating condition, the authors claimed that the enhanced N170 to CR faces reflects the additional demands placed on holistic information processing of those faces since CR faces are typically not encoded at the level of individuating features. In the categorizing condition, the enhanced N170 to same-race faces is explained by the default tendency to process SR faces in a holistic way. These results generally agree with an account of the N170 as a measure of the difficulty associated with processing a face in a holistic manner, with a larger N170 indicating greater difficulty.

21 However, the ORE also has been interpreted in the context of a social 22 identity framework (Young, Hugenberg, Bernstein, & Sacco, 2012). Although 23 perceivers generally have more expertise with members of their ingroups, 24 decades of research on so-called "minimal groups" (Tajfel, Billig, Bundy, & 25 Flament, 1971) and the tenets of Social Identity Theory (Tajfel & Turner, 26 1986) have shown that one need not have any history of association (and, 27 hence, expertise) with members of a group in order to categorize them along 28 the ingroup/outgroup dimension. Rather, the simple act of determining, for 29 any number of even arbitrary reasons, that some individuals are "us" and others 30 are "them" (i.e., assigning social identities) is sufficient to instigate various biases and even group-based discrimination. Thus, it could be that even the 31 very earliest stages of face perception underlying the ORE (and its converse, 32 the own-race bias) are subject to modulation by the motivational processes 33 associated with identifying social groups (see Amodio, 2010). 34

Ratner and Amodio (2013) directly tested this possibility using a design in 35 36 which both White and African-American perceivers were assigned arbitrarily to one of two groups-over-estimators or under-estimators-on the basis 37 of their performance in a bogus numerical estimation task (see Taifel et al., 38 39 1971). They then viewed faces of other "over-estimators" and "under-estimators" 40 while ERPs were recorded. Critically, the race of the target faces was fully crossed with their group assignment, allowing Ratner and Amodio to assess 41 42 the importance of social identity, independently of racial identity, in determining N170 amplitude. Consistent with prior behavioral (e.g., Young & 43

Perceiving Persons 17

1

2

3

4

5

6

7

8

9

Hugenberg, 2010) and fMRI research (e.g., Van Bavel, Packer, & Cunningham, 2011) indicating that minimal group categorization enhances processing of ingroup faces, Ratner and Amodio found that ingroup targets were categorized more quickly at the behavioral level and elicited larger N170 amplitude than did outgroup targets, regardless of their racial group categories. Given that perceivers had essentially no experience in perceiving ingroup or outgroup targets prior to their arbitrary assignment to these groups, these data provide convincing evidence that amplitude differences in the N170 are driven in part by motivational factors associated with social identity, not just by perceptual expertise with ingroup targets (see also Zheng & Segalowitz, 2014).

Numerous other ERP components have been shown to be influenced by 11 social group categorization and have been used to investigate the automaticity 12 of social categorization. Mouchetant-Rostaing and colleagues (2000) 13 investigated whether categorization by gender occurs spontaneously (i.e., even 14 when perceivers' overt goal is focused on a different task and with very limited 15 visual information about targets). These researchers asked participants to view 16 pictures containing either faces or body parts (hands and torsos) belonging to 17 men, women, or both men and women (presented in different trial blocks). 18 Participants performed either an explicit gender categorization task or a 19 different task (e.g., scanning for other features, such as eyeglasses) while ERPs 20 were recorded. Regardless of which task participants performed, a positive-21 going deflection in the ERP, beginning around 145 ms post-stimulus, 22 differentiated the gender of the targets, an effect later replicated with faces 23 varying according to age (Mouchetant-Rostaing & Giard, 2003). Moreover, 24 this effect was restricted to trial blocks containing faces (i.e., it did not occur 25 in blocks where only body parts were shown), supporting the importance of 26 face processing for social categorization. 27

These initial studies were followed by numerous other ERP investigations 28 of social categorization, including studies involving multiply categorizable 29 targets. For example, Ito and Urland (2003) asked participants to view faces that 30 varied by both gender (male and female) and race (Black and White) and asked 31 them to categorize the faces in terms of either race or gender. This paradigm 32 allowed for an examination of whether implicit categorization along one 33 dimension occurs even while perceivers are explicitly categorizing faces along 34 a different dimension. Ito and Urland reported neural differentiation along the 35 racial dimension as early as the first negative-going deflection, peaking 36 approximately 120 ms following onset of target faces, termed the N100, which 37 was larger to Black than to White faces (in their predominantly White sample). 38 The subsequent voltage deflection, a positivity dubbed the P200 with a peak 39 latency around 180 ms, also was larger to Black than to White faces and 40 additionally differentiated the gender of the faces, being larger to males than to 41 females. Following the P200, the N200 (peaking around 260 ms in their study) 42 was larger to females and Whites than to males and Blacks. Critically, all of these 43

18 Von Gunten, Bartholow, & Volpert

1

2

3

4

5 6

7

8

9

0

11

12 13

14 15

16 17

18

19

20 21

22

23 24

25

26

27

28

29

30

31

32 33

34

35 36

37 38 39

40 41

42

43

effects occurred regardless of whether participants explicitly attended to race or to gender, supporting the spontaneous nature of social categorization and suggesting that early attention to these categories is determined more by the properties of the target than by the overt goals of the perceiver.

However, some properties of the perceiver could importantly modulate early stages of the categorization process, particularly with respect to the interaction between perceivers' and targets' social categories. Ito and Urland (2003), for example, used a participant sample that was mostly White (and included no Black participants) and found that the P200 was larger to Black faces while the N200 was larger to White faces. This pattern could emerge due to physical features that distinguish Whites from Blacks, or to the spontaneous activation of category-based information (i.e., stereotypes) that differs for Whites and Blacks, in which case a similar pattern might be expected regardless of the race of the perceivers. In contrast, such a pattern could result from motivational processes associated with perceiving others as belonging to one's ingroup versus an outgroup. To test this latter hypothesis, Dickter and Bartholow (2007) had both White and Black participants view faces of White and Black targets while ERPs were recorded. Their findings replicated Ito and Urland's findings (2003) for White participants-a larger P200 to Black faces and a larger N200 to White faces. However, among their Black participants, this pattern was reversed-a larger P200 to White faces and a larger N200 to Black faces. This pattern suggests that early attention to social category information depends not just on the physical features or semantic knowledge associated with particular targets, but is sensitive to distinguishing ingroup from outgroup members. Further supporting the importance of this distinction, fMRI research has found that both Blacks and Whites experience greater activity in the fusiform gyrus when viewing pictures of racial ingroup members compared to racial outgroup members (Golby, Gabrieli, Chiao, & Eberhardt, 2001).

Additional evidence of the role of motivational processes in modulating early perceptualattentional processing of outgroup faces was provided by Amodio (2010), who examined whether individual differences in approach motivational states, as indexed by frontal cortical asymmetry (see Harmon-Jones, 2003), altered perceptual attention to racial ingroup and outgroup faces. Amodio reported that greater approach motivation (i.e., stronger relative leftfrontal cortical activity) among the White participants in his experiment predicted enhanced amplitude of the P200 elicited by Black faces, which in turn predicted less biased performance on a measure of implicit racial bias.

Summary

The pattern of results reported by Amodio (2010) provides support for the idea that motivation serves a functional role in person perception (Bruner, 1957)—in this case, to tune perception according to currently active goals in order to

Perceiving Persons 19

1

2

3

4

5

6

7

8

9

0

11

12

13

14

15

16

17

18

19

20 21

22

23

24

25

26

27

28 29 30

31 32

33

34

35

36

37

38

39

40

41

42

43

facilitate goal-direction action. More generally, this review highlights that recent social neuroscience approaches to person perception are helping to redefine traditional notions of the role of social category information in determining prejudice-related responses. Specifically, traditional dual-process models of person perception (e.g., Brewer, 1988; Devine, 1989) held that initial perceptual and early attentional processes are reflexive, leading inevitably to automatic biases unless interrupted by more deliberative, reflective (i.e., controlled) processes that are subject to a perceiver's goals and motivations. Early social neuroscience research appeared to support such a dual-process framework by suggesting that the neural substrates supporting reflexive and reflective processes were separable. For example, Phelps et al. (2000) found that amygdala activation to race information was strongly correlated with implicit, but not explicit, attitudes, while Ito and Urland (2003) found that the P300 elicited by race was correlated with explicit, but not implicit, measures of racial bias. Moreover, activation in the anterior cingulate cortex (Amodio et al., 2004) and lateral prefrontal cortex (Cunningham et al., 2004), areas associated with self-regulatory cognitive control (see Braver, 2012), were found to increase when people had the motivation and opportunity to control racially biased responses.

However, the findings reported in more recent studies, as reviewed in this section, have challenged a basic premise of the dual-process framework by showing that even the earliest neural responses to social category information are subject to modulation by motivational factors. Such findings suggest that person perception, similar to other, more basic aspects of information processing (see Coles, Gratton, Bashore, Eriksen, & Donchin, 1985), probably unfolds not in a discrete, stage-like manner, but rather as a continuous process in which both bottom-up (i.e., stimulus-driven) and top-down (i.e., goal-driven) processes jointly influence the creation of "person concepts" (see Freeman & Ambady, 2011; Srull & Wyer, 1989).

More Complex Processes

Trait Inferences and Expectancy Violation

We now turn from the most basic "perception" side of the person perception equation to the more complex "person" side, examining research aimed at understanding how perceivers appear to utilize information to form ideas, expectations, and judgments about the people they encounter. In particular, the process of inferring a target person's traits from her behaviors and integrating those traits into a cohesive impression of a person is an essential aspect of person perception (Asch, 1946). Research has shown that people extract surprising amounts of information about a person's nature and personality from very little contact (Ambady & Rosenthal, 1992). Essentially, the primary purpose of person perception is to create expectancies about other people's behavior,

20 Von Gunten, Bartholow, & Volpert

1

2

3

4

5 6

7

8 9

0

11 12

13

14 15

16

17

18

19 20

21

22

23 24

25

26 27 which then guide our decisions and behaviors with respect to those others in an effective way (Jones, 1990; Roese & Sherman, 2007).

Through years of learning what to expect from people given their presumed traits, our cognitive representations of others are tightly bound to our expectancies (Roese & Sherman, 2007). The importance of such expectancies for ongoing social interactions has especially been demonstrated through research investigating how people react when others' behaviors violate our expectations. In essence, expectancy violations are motivationally significant events because they alert us to the fact that our current understanding of a person or a social situation is at least partly inaccurate, which has implications for our own future behavior. In the laboratory, behavioral (e.g., recall) and neural responses to expectancy-violating information can help researchers to draw inferences about the properties of initial expectancies, such as their strength, representation in different neurocognitive systems, and likelihood of modification in the face of new information.

The neurocognitive processes instantiated by expectancy violations largely have been investigated using ERPs, mainly because researchers often are interested in characterizing processes thought to unfold very rapidly (see Olson, Roese, & Zanna, 1996). In particular, researchers have investigated the effects of expected and unexpected person information on the amplitude of the P300 component. Several theories of the P300 have been proposed, mainly centering on its sensitivity to novelty (Friedman, Cycowicz, & Gaeta, 2001) and the subjective probability of eliciting events (Duncan-Johnson & Donchin, 1977). As applied to person perception, the most relevant ideas about the P300 link its amplitude to context updating in working memory (Donchin & Coles, 1988) and more generally to the motivational significance or relevance of an eliciting stimulus (see Nieuwenhuis, Aston-Jones, & Cohen, 2005).

28 The P300 was so named because in early studies (mainly investigating 29 processing of novel auditory stimuli), the component's peak latency occurred 30 reliably around 300 ms post-stimulus (see Sutton, Braren, Zubin, & John, 1965). However, it is not uncommon for the P300 to peak substantially later 31 than 300 ms in tasks involving complex social or emotional stimuli (see 32 33 Bartholow & Amodio, 2009; Bartholow & Dickter, 2007), a fact that has led 34 some to posit a difference between the "classic" P300 elicited in purely cognitive tasks and a "late positive potential," or LPP, elicited by stimuli that 35 36 carry more social or emotional significance (e.g., Schupp et al., 2000).

The first study specifically to investigate person perception processes using a neurocognitive measure was reported by Cacioppo, Crites, Gardner, and Berntson (1994), who found that personality trait words that were inconsistent with a context established by previous trait words elicited enhanced P300 amplitude. In another early experiment, Osterhout, Bersick, and McLaughlin (1997) showed that a P300-like late positivity in the ERP waveform was sensitive to violations of gender stereotypical noun-pronoun agreement in

Perceiving Persons 21

1

2

3

4

5

6

7

8

9

11

12

13

14

15

16

17

18

19

20

21

22

23

24

25

26

27

sentence comprehension (e.g., "The surgeon prepared *herself* for the operation."). This effect was independent of participants' self-reported judgments of the acceptability of the sentences, suggesting that the P300 might provide a relatively covert indication of implicit person judgments (also see Crites, Cacioppo, Gardner, & Berntson, 1995).

Based in part on this earlier study, Bartholow, Fabiani, Gratton, and Bettencourt (2001) reasoned that processing of interpersonal expectancy violations (as an index of a prior trait inference) also should manifest in P300 amplitude. Numerous studies in social and developmental psychology indicate that expectancy-violating information about people often is recalled better than expectancy-consistent information (see Stangor & McMillan, 1992). Theoretical models (e.g., Srull & Wyer, 1989) posit that this recall advantage reflects updating of working memory that occurs during *inconsistency resolution*, the process by which people attempt to reconcile the discrepancy between new information and existing person concepts, an idea highly relevant to the context updating theory of the P300.

Bartholow and colleagues (2001; see also Bartholow, Pearson, Gratton, & Fabiani, 2003) tested this idea in a set of experiments in which participants read paragraph descriptions of several fictitious individuals in order to form impressions of them, and then read sentences depicting behaviors that were either consistent or inconsistent with those impressions. In line with the context updating hypothesis, P300 amplitude elicited by expectancy-violating behaviors was larger than that elicited by expectancy-consistent behaviors (also see Van Duynslaeger, Sterken, Van Overwalle, & Verstraeten, 2008). Expectancyviolating behaviors also were better recalled than expectancy-consistent behaviors, further supporting the notion that P300 amplitude reflects the extent to which stimuli are processed during memory encoding (see Fabiani & Donchin, 1995).

Findings from these studies suggest that violations of expectancies derived 28 from a given individual's behavior prompt cognitive operations reflected in 29 the P300, which in theory represent the updating of templates in working 30 memory (e.g., Donchin & Coles, 1988) and motivated attention to information 31 relevant to ongoing interpersonal interactions (Nieuwenhuis et al., 2005). 32 Interestingly, individual target-based expectancy violations have not been 33 shown to influence the N400 component of the ERP. The N400 is a negative-34 going voltage deflection apparent roughly 400-600 ms following onset of 35 a stimulus incongruent with a semantic context. In a now classic example, 36 Kutas and Hillyard (1980) showed that the final word of the sentence, "The 37 pizza was too hot to cry" elicits a much larger N400 than does the final word 38 of the semantically more sensible sentence, "The pizza was too hot to eat." 39 In at least one previous study (Bartholow et al., 2001), the paradigm was 40 designed explicitly to compare effects of trait-based expectancy violations and 41 semantic violations, and N400 effects were observed only for the latter. This 42 suggests that trait-based expectancies are not held in memory as semantic 43

22 Von Gunten, Bartholow, & Volpert

1

2

3

4

5 6

7

8 9

0

11 12

13 14

15

16 17

18

19 20

21

22

23 24

25 26

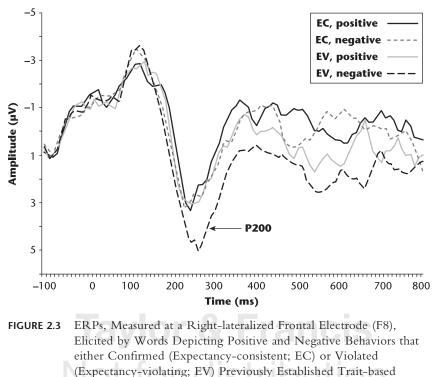
27

knowledge, but perhaps are closer to episodic memory traces (see Jones & McGillis, 1976).

In contrast, however, expectancies derived from targets' memberships in social categories do seem to be represented in memory as semantic knowledge. Such category-based expectancies are essentially equivalent to stereotypes, which researchers have long assumed to be similar to other forms of category-based knowledge held in semantic memory (see Hamilton, 1981; but see Contreras, Banaji, & Mitchell, 2011). Several studies have shown N400 responses to stereotype violations. For instance, Van Berkum and colleagues. (2008) reported enhanced N400 amplitude when perceivers heard a male voice stating preferences that violate male gender norms (e.g., "I wish I looked like Britney Spears."). Similarly, enhanced N400 amplitude has been reported when gender-based expectancies are primed using simple category labels (e.g., "Women" or "Men") followed by trait words that violate gender stereotypes (e.g., "nurturing" or "aggressive," respectively) (see White, Crites, Taylor, & Corral, 2009). Violation of expectancies based on racial and ethnic categories also has been shown to elicit enhanced N400 amplitude (Hehman, Volpert, & Simons, 2014; Wang et al., 2011). Note, however, that at least two studies examining category-based expectancy violation have failed to show evidence of enhanced N400 amplitude to such violations (Bartholow, Dickter, & Sestir, 2006; Osterhout et al., 1997). Perhaps most surprisingly, Osterhout et al.'s (1997) study, described previously in this section, used verbal stimuli that largely mimicked the typical semantic violation paradigm (e.g., "The beautician put himself through school."), and yet gender category violations elicited a P300-like response and not an N400.

Valence Processing

28 In addition to whether or not others' behaviors are consistent with our expectations, the valence of those behaviors—their positivity or negativity—appears very 29 30 important for shaping both information processing and impression formation. It 31 has long been observed that negative behaviors have a stronger influence on person perception than positive behaviors (e.g., Asch, 1946)-the so-called 32 33 positive-negative asymmetry (Peeters & Czapinski, 1990). Of importance for the 34 current review, some evidence indicates that valence and expectancy interact to determine the processing of target behaviors. In particular, when others' behavior 35 36 is both negative and unexpected, it appears to receive particularly enhanced processing. Ybarra, Schaberg, and Keiper (1999) demonstrated this effect using 37 memory measures, reporting that negative expectancy-violating behavior tends 38 39 to be remembered better than positive expectancy-violating information and 40 negative expectancy-consistent information. To explain this pattern, Ybarra (2002) proposed a naïve causal theories model, which posits that positive beha-41 42 viors lead to greater uncertainty in trait inferences because such behaviors are most often attributed to situational pressures that encourage positive behavior in 43



Note: Negative behaviors that violated previously established (positive) expectancies elicited larger amplitude of the P200, one of several early-latency deflections often

social settings. Negative behaviors, on the other hand, are not socially encouraged and therefore are more readily attributed to the actor's disposition. According to this model, because initial positive impressions are less certain, they are more modifiable on the basis of new and inconsistent information, which, when encountered, is processed more extensively as perceivers attempt to integrate it into their existing impression of the target. In contrast, impressions formed on the basis of negative behaviors tend to be more certain and should be less easily modified by subsequent information (see Vonk & Van Knippenberg, 1994). In other words, effortful inconsistency resolution is more likely with unexpected negative behaviors than with unexpected positive behaviors.

This model has been supported by ERP studies showing that negative39information about initially positive targets elicits a larger P300 than positive40information about initially negative targets (Bartholow et al., 2003; Cacioppo et41al., 1994). Moreover, recent work has demonstrated that this differentiation occurs42even earlier in the information- processing stream, such that negative43

associated with visual attention.

expectancy-violating behaviors elicit larger amplitude of an early attentionrelated component, the P200, than do positive expectancy-violating or negative expectancy-consistent behaviors (Jerónimo, Volpert, & Bartholow, 2015; see Figure 2.3), presumably reflecting attention directed spontaneously to information that should receive more elaborative processing (i.e., unexpected, negative information).

Causal Attributions

1

2

3

4

5 6

7 8

9

()

11 12

13

14

15

16

17

18

19

20 21

22

23 24

25

26 27

28

29

30

31

32 33

34

35 36

37

38 39 The preceding discussion underscores the importance of causal attribution in person perception. Causal attribution refers to the act of explaining the cause of a person's behavior in terms of either stable internal traits or as the result of fleeting, situational events. Perceivers very frequently use targets' behaviors to infer their traits. The positive–negative asymmetry, mentioned in the previous section, is often explained in terms of the diagnosticity of negative versus positive behaviors for trait inferences (Reeder & Brewer, 1979). In essence, negative actions are more diagnostic because, in theory, they can only be performed by immoral actors, whereas positive actions can be performed by both moral and immoral actors (Skowronski & Carlston, 1989). In other words, negative behaviors often are attributed to internal characteristics of the actor, whereas positive behaviors are more easily attributed to situational factors.

Researchers have long observed that perceivers generally downplay the role of situational factors when attributing the causes of others' behavior (Gilbert & Malone, 1995; Ross, 1977). For instance, an explanation of someone's expertise at an activity (e.g., chess or soccer) may rely too heavily on an assumption of natural talent while downplaying the role of practice, or even essentially arbitrary factors such as their birth month (see Dudink, 1994). This tendency—often referred to as the correspondence bias—is associated with the psychological predisposition to form impressions of others. The natural proclivity to attribute mental states to others, and to use that information to predict future mental states and behavior, is itself a burgeoning area of research (see Moran and Mitchell, Chapter 4 in this volume, for a review).

Research examining the neural foundations of trait inference points to the involvement of the temporal-parietal junction (TPJ) and medial prefrontal cortex (mPFC) in making inferences about a person's traits from their behavior (e.g., Saxe & Powell, 2006). These same areas also have been implicated in research investigating how perceivers detect others' goals from their behavior (see Frith, U. & Frith, C., 2001) and how others' beliefs are represented (Apperly, Samson, Chiavarino, & Humpreys, 2004).

Given the role these regions play in trait inference and mentalizing, Harris,
 Todorov and Fiske (2005) adapted a widely used behavioral paradigm for
 examining dispositional versus situational attribution to an fMRI context.
 Behavioral studies generally show that three different sources of information

Perceiving Persons 25

1

2

3

4

5

6

7

8

9

0

11

12

13

14

15

16

17

18

19

20

21

22

23

24

25

26

27

28

29

30

31

32

33

34

35

36

37

each influence how likely a person is to attribute dispositional over situational causes to a target's behavior (McArthur, 1972; Pruitt & Insko, 1980). More specifically, when told that Sue is afraid of dogs, participants are more likely to attribute Sue's emotional response to Sue's internal disposition than to the dog or other circumstances if (a) hardly anyone else is afraid of the dog (consensus), (b) Sue is also afraid of other dogs (distinctiveness), and (c) Sue regularly is afraid of that dog (consistency). While in the scanner, participants were shown a lead sentence such as "Sue is afraid of dogs," after which a second screen presented the lead sentence again along with three other sentences used to manipulate consensus, distinctiveness, and consistency information. Finally a response screen appeared asking participants to choose one of four causes for Sue's behavior: (a) Sue (person), (b) the dog (stimulus), (c) circumstance, (d) combination. Consistent with the role that the TPJ and mPFC play in psychological processes that involve representing a social target's mental states, Harris et al. (2005) found that these two regions (along with the posterior superior temporal sulcus, or pSTS) were activated for dispositional inferences, but not for situational inferences. Further, Mitchell, Heatherton, and Macrae (2002) compared trait inferences about persons to property inferences about inanimate objects and found activation in similar mentalizing regions for trait inferences, but not for object property inferences.

Other fMRI work also has contributed to explaining the ease and spontaneity of trait inference. When not engaged in an active task, the brain is thought to reach a baseline or resting state (Gusnard & Raichle, 2001). However, it has been observed that brain regions differ in how much glucose and oxygen they metabolize while in this state. Importantly, several of the areas that show heightened baseline activity include the areas just discussed that are regularly implicated in mentalizing, such as ventral and dorsal mPFC, pSTS, TPJ, and precuneus (Gusnard, Akbudak, Shulman, & Raichle, 2001). The observation that the regions implicated in attributing mental states to social targets are also some of the same regions that exhibit the highest resting metabolic rate may explain the ease and spontaneity of trait inference, and people's general propensity to rely too heavily on dispositional explanations of human behavior (see Lieberman, 2007). These findings also have been used to explain the ease with which humans anthropomorphize and personify inorganic, inanimate objects (Mitchell, 2006). For instance, research has found that intentions and motives can be attributed to animate geometrical objects (Heider & Simmel, 1944); and dispositional causes, rather than situational causes, can be attributed to objects such as pens and brooms (Harris & Fiske, 2008).

Summary

We have touched briefly on several of the most enduring topics in person perception (trait inferences and expectancy violations; valence processing and 42

1

2

3

4

5

6 7

8

9

0

11 12

13

14

15

16

17

18

19 20

21 22

23

24 25

26 27

28

29

30

31

32 33

34

35 36

37

38 39

41 42 causal attribution), and discussed how research on those topics has been advanced in recent years through the use of psychophysiological methods. Two general conclusions are important to highlight from this section. First, neural responses differentiating expected from unexpected behavior, and pleasant from unpleasant behavior (as well as the interaction of these two factors) occur very rapidly, as demonstrated by numerous ERP studies (e.g., Bartholow et al., 2003; Cacioppo et al., 1994). This finding is important primarily because it addresses a theoretical question concerning the speed with which such information can be understood and incorporated into existing person templates (Srull & Wyer, 1989), as well as whether valence information matters for determining such processing at very early stages (see Hamilton, Driscoll, & Worth, 1989). Second, evidence from fMRI and ERP source localization research is converging on the idea that a number of social cognitive processes share a neural network involving regions often implicated in "mentalizing" (Lieberman, 2007), including the mPFC, TPJ, precuneus, and pSTS (see Kestemont, Vandekerckhove, Ma, Van Hoeck, & Van Overwalle, 2013). This remarkable convergence across theoretically distinct aspects of person perception, along with the implication of these same areas in the brain's so-called "default mode network" (see Raichle et al., 2001), points to the centrality of socially motivated cognition for human life and brain function (see Lieberman, 2007).

Conclusion of for distribution

Since their introduction to the field in the mid-1990s, application of the methods and theory of cognitive neuroscience has dramatically advanced understanding of a number of aspects of person perception. (Note, too, that psychophysiological methods were used in a handful of studies on related topics, such as intergroup attitudes, as early as the 1950s; see Ito & Bartholow, 2009.). Perhaps one of the main methodological contributions permitted by the use of such measures is researchers' ability to make inferences about the effects of experimental manipulations on psychological processes without requiring a behavioral response. This approach provides a way to circumvent participants' attempts to control their responses in socially desirable ways, and permits a more direct assessment of the neural responses that underlie abstract concepts like "attitudes" and "inferences," and their behavioral manifestations. Event-related brain potentials (ERPs), for example, allow researchers to separate the timing and contribution of underlying cognitive processes that contribute to overt responses, as well as processes associated with cognitive processing versus response implementation.

40 As with any new methodology, however, caution is needed in determining when and how to use these measures. Several authors have written informative pieces urging researchers to maintain rigorous standards for drawing appropriate inferences from neural and other physiological measures (see Cacioppo et al., 43

001

Perceiving Persons 27

2003; Willingham & Dunn, 2003). Also, given the burdens they impose in terms of person hours (for both researchers and participants), modifications to standard paradigms, and financial costs, others (e.g., Amodio & Bartholow, 2011) have argued for limiting the use of such measures to situations and research questions when behavioral measures alone cannot provide adequate answers. In other words, theory-derived research questions should be used to determine which measures are appropriate, and not the other way around.

References

- Ambady, N., & Rosenthal, R. (1992). Thin slices of expressive behavior as predictors of interpersonal consequences: A meta-analysis. *Psychological Bulletin*, 111, 256–274.
- Amodio, D. M. (2010). Coordinated roles of motivation and perception in the regulation of intergroup responses: Frontal cortical asymmetry effects on the P2 event-related potential and behavior. *Journal of Cognitive Neuroscience*, 22, 2609–2617.
- Amodio, D. M., & Bartholow, B. D. (2011). Event-related potential methods in social cognition. In A. Voss, C. Stahl, & C. Klauer (Eds.), *Cognitive methods in social psychology* (pp. 303–339). New York: Guilford Press.
- Amodio, D. M., Harmon-Jones, E., Devine, P. G., Curtin, J. J., Hartley, S. L., & Covert, A. E. (2004). Neural signals for the detection of unintentional race bias. *Psychological Science*, 15, 88–93.
- Apperly, I. A., Samson, D., Chiavarino, C., & Humpreys, G. W. (2004). Frontal and temporo-parietal lobe contributions to theory of mind: Neuropsychological evidence from a false belief task with reduced language and executive demands. *Journal of Cognitive Neuroscience*, 16, 1773–1784.
- Asch, S. E. (1946). Forming impressions of personality. Journal of Abnormal and Social Psychology, 41, 258–290.
- Atkinson, A. P., & Adolphs, R. (2011). The neuropsychology of face perception: Beyond simple dissociations and functional selectivity. *Philosophical Transactions of the Royal Society of London (Series B): Biological Sciences*, 366, 1726–1738.
- Bar, M., Neta, M., & Linz, H. (2006). Very first impressions. Emotion, 6(2), 269.

Bartholow, B. D., & Amodio, D. M. (2009). Using event-related brain potentials in social psychological research: A brief review and tutorial. In E. Harmon-Jones & J. S. Beer (Eds.), *Methods in social neuroscience* (pp. 198–232). New York: Guilford Press.

- Bartholow, B. D., & Dickter, C. L. (2007). Social cognitive neuroscience of person perception: A selective review focused on the event-related brain potential. In P. Winkielman & E. Harmon-Jones (Eds.), *Social neuroscience: Integrating biological and psychological explanations of social behavior* (pp. 376–400). New York: Guilford Press.
- Bartholow, B. D., Dickter, C. L., & Sestir, M. A. (2006). Stereotype activation and control of race bias: Cognitive control of inhibition and its impairment by alcohol. *Journal of Personality and Social Psychology*, 90(2), 272.
- Bartholow, B. D., Fabiani, M., Gratton, G., & Bettencourt, B. A. (2001). A psychophysiological examination of cognitive processing of and affective responses to social expectancy violations. *Psychological Science*, *12*, 197–204.

38

39

40

41

42

43

1

- Bartholow, B. D., Pearson, M. A., Gratton, G., & Fabiani, M. (2003). Effects of alcohol on person perception: A social cognitive neuroscience approach. *Journal of Personality* and Social Psychology, 85, 627–638.
- Bentin, S., Allison, T., Puce, A., Perez, E., & McCarthy, G. (1996). Electrophysiological studies of face perception in humans. *Journal of Cognitive Neuroscience*, 8(6), 551–565.
- Bentin, S., & Deouell, L. Y. (2000). Structural encoding and identification in face processing: ERP evidence for separate mechanisms. *Cognitive Neuropsychology*, 17(1–3), 35–55.
- Berger, H. (1929). Über das elektrenkephalogramm das menschen. Archiv für Psychiatrie und nervenkrankheiten, 87, 527–570.
- Boles, D. B. (2000). The "lumping" and "splitting" of function and brain. Brain and Cognition, 42, 23-25.
- Braver, T. S. (2012). The variable nature of cognitive control: A dual mechanisms framework. *Trends in Cognitive Sciences*, *16*(2), 106–113.
- Brewer, M. B. (1988). A dual process model of impression formation. In T. Srull & R.Wyer (Eds.), *Advances in social cognition* (Vol. 1, pp. 1–36). Hillsdale, NJ: Earlbaum. Bruner, J. S. (1957). On perceptual readiness. *Psychological Review*, 64, 123–152.
- Cacioppo, J. T., Berntson, G. G., Lorig, T. S., Norris, C. J., Rickett, E., & Nusbaum,
 H. (2003). Just because you're imaging the brain doesn't mean you can stop using
 your head: A primer and set of first principles. *Journal of Personality and Social Psychology*, 85, 650–661.
 - Cacioppo, J. T., Crites, S. L. Jr., Gardner, W. L., & Berntson, G. G. (1994). Bioelectrical echoes from evaluative categorizations: I. A late positive brain potential that varies as a function of trait negativity and extremity. *Journal of Personality and Social Psychology*, 67, 115–125.
 - Cacioppo, J. T., Gardner, W. L., & Berntson, G. G. (1997). Beyond bipolar conceptualizations and measures: The case of attitudes and evaluative space. *Personality and Social Psychology Review*, 1, 3–25.
 - Caharel, S., Montalan, B., Fromager, E., Bernard, C., Lalonde, R., & Mohamed, R. (2011). Other-race and inversion effects during the structural encoding stage of face processing in a race categorization task: An event-related brain potential study. *International Journal of Psychophysiology*, 79(2), 266–271.
 - Caldara, R., Rossion, B., Bovet, P., & Hauert, C. A. (2004). Event-related potentials and time course of the "other-race" face classification advantage. *Neuroreport*, 15(5), 905–910.
 - Coles, M. G. H., Gratton, G., Bashore, T. R., Eriksen, C. W., & Donchin, E. (1985). A psychophysiological investigation of the continuous flow model of human information processing. *Journal of Experimental Psychology: Human Perception and Performance*, 11, 529–553.
 - Coles, M., & Rugg, M. (1995). Event-related potentials: An introduction. In M. Rugg & M. Coles (Eds.), *Electrophysiology of mind: Event-related brain potentials and cognition*. New York: Oxford University Press.
- Contreras, J. M., Banaji, M. R., & Mitchell, J. P. (2011). Dissociable neural correlates
 of stereotypes and other forms of semantic knowledge. *Social Cognitive and Affective Neuroscience*, 7, 764–770.
- *Neuroscience, 1, 164–110.* Crites, S. L., Cacioppo, J. T., Gardner, W. L., & Berntson, G. G. (1995). Bioelectric echoes from evaluative categorization: A late positive brain potential that varies as a function of attitude registration rather than attitude report. Journal of Personality and Social Psychology, 68, 997–1013.

9

0

11

12

13

14

15

20

21

22

23

24

25

26

27

28

29

30

31

32

33

34

35

36

37

1

Perceiving Persons 29

| Cunningham, W. A., Johnson, M. K., Raye, C. L., Gatenby, J. C., Gore, J. C., & | 1 |
|---|----------|
| Banaji, M. R. (2004). Separable neural components in the processing of black and | 2 |
| white faces. Psychological Science, 15(12), 806-813. | 3 |
| Deffke, I., Sander, T., Heidenreich, J., Sommer, W., Curio, G., Trahms, L., & | 4 |
| Lueschow, A. (2007). MEG/EEG sources of the 170-ms response to faces are | 5 |
| co-localized in the fusiform gyrus. <i>NeuroImage</i> , 35(4), 1495–1501. | 6 |
| Devine, P. G. (1989). Stereotypes and prejudice: Their automatic and controlled components. <i>Journal of Personality and Social Psychology</i> , <i>56</i> , 5–18. | 7 |
| Dickter, C. L., & Bartholow, B. D. (2007). Racial ingroup and outgroup attention | 8 |
| biases revealed by event-related brain potentials. Social Cognitive and Affective Neuroscience, 2(3), 189–198. | 9 0 |
| Donchin, E., & Coles, M. G. H. (1988). Is the P300 component a manifestation of | |
| context updating? Behavioral and Brain Sciences, 11, 354–356. | 11 |
| Dudink, A. (1994). Birth date and sporting success. Nature, 368, 592. | 12 |
| Duncan-Johnson, C. C., & Donchin, E. (1977). On quantifying surprise: The variation | 13 |
| of event-related potentials with subjective probability. <i>Psychophysiology</i> , 14(5), 456–467. | 14 15 |
| Eimer, M. (2000). Event-related brain potentials distinguish processing stages involved | 16 |
| in face perception and recognition. Clinical Neurophysiology, 111(4), 694–705. | 17 |
| Fabiani, M., & Donchin, E. (1995). Encoding processes and memory organization: A | 18 |
| model of the von Restorff effect. Journal of Experimental Psychology: Learning, Memory, | 10 |
| and Cognition, 21(1), 224. | |
| Fabiani, M., Gratton, G., & Federmeier, K. D. (2007). Event-related brain potentials: | 20 |
| Methods, theory, and applications. In J. T. Cacioppo, L. G. Tassinary, & G. G. | 21 |
| Berntson (Eds.), Handbook of psychophysiology (3rd ed., pp. 85-119). New York: | 22 |
| Cambridge University Press. | 23 |
| Fiske, S. T., & Neuberg, S. L. (1990). A continuum of impression formation, from | 24 |
| category-based to individuating processes: Influences of information and motivation | 25 |
| on attention and interpretation. <i>Advances in Experimental Social Psychology</i> , <i>23</i> , 1–74. Freeman, J. B., & Ambady, N. (2011). A dynamic interactive theory of person construal. | 26 |
| Psychological Review, 118(2), 247. | 27 |
| Friedman, D., Cycowicz, Y. M., & Gaeta, H. (2001). The novelty P3: An event-related | 28 |
| brain potential (ERP) sign of the brain's evaluation of novelty. Neuroscience & | 29 |
| Biobehavioral Reviews, 25(4), 355–373. | 30 |
| Frith, U., & Frith, C. (2001). The biological basis of social interaction. <i>Current Directions</i> | 31 |
| in Psychological Science, 10, 151–155. | 32 |
| Gilbert, D. T., & Malone, P. S. (1995). The correspondence bias. <i>Psychological Bulletin</i> , | 33 |
| 117(1), 21. | 34 |
| Golby, A. J., Gabrieli, J. D., Chiao, J. Y., & Eberhardt, J. L. (2001). Differential | 35 |
| responses in the fusiform region to same-race and other-race faces. <i>Nature Neuroscience</i> , <i>4</i> (8), 845–850. | 36 |
| Gusnard, D. A., Akbudak, E., Shulman, G. L., & Raichle, M. E. (2001). Medial | 37 |
| prefrontal cortex and self-referential mental activity: Relation to a default mode of | 38 |
| brain function. Proceedings of the National Academy of Sciences of the United States of | 39 |
| America, 98(7), 4259–4264. | 40 |
| Gusnard, D. A., & Raichle, M. E. (2001). Searching for a baseline: Functional imaging | 41 |
| and the resting human brain. Nature Reviews Neuroscience, 2(10), 685–694. | 42 |
| Hamilton, D. L. (Ed.). (1981). Cognitive processes in stereotyping and intergroup behavior. Hillsdale, NJ: Erlbaum. | 43 |

- Hamilton, D. L., Driscoll, D. M., & Worth, L. T. (1989). Cognitive organization of impressions: Effects of incongruency in complex representations. *Journal of Personality* and Social Psychology, 57, 925–939.
- Harmon-Jones, E. (2003). Clarifying the emotive functions of asymmetrical frontal cortical activity. *Psychophysiology*, 40(6), 838–848.
- Harmon-Jones, E., & Beer, J. S. (2009). *Methods in social neuroscience*. New York: Guilford Press.
- Harmon-Jones, E., & Peterson, C. K. (2009). Electroencephalographic methods in social and personality psychology. In E. Harmon-Jones & J. Beer (Eds.), *Methods in* social neuroscience (pp. 170–197). New York: Guilford Press.

Harris, L. T., & Fiske, S. T. (2008). The brooms in Fantasia: Neural correlates of anthropomorphizing objects. *Social Cognition*, 26(2), 210–223.

- Harris, L. T., Todorov, A., & Fiske, S. T. (2005). Attributions on the brain: Neuroimaging dispositional inferences, beyond theory of mind. *NeuroImage*, 28(4), 763-769.
- Haxby, J. V., Hoffman, E. A., & Gobbini, M. I. (2000). The distributed human neural system for face perception. *Trends in Cognitive Sciences*, *4*, 223–233.
- Hehman, E., Volpert, H. I., & Simons, R. F. (2014). The N400 as an index of racial stereotype accessibility. *Social Cognitive and Affective Neuroscience*, *9*, 544–552.
- Heider, F., & Simmel, M. (1944). An experimental study of apparent behavior. *The American Journal of Psychology*, 57, 243–259.
- Huizenga, H. M., & Molenaar, P. C. M. (1994). Estimating and testing the sources of evoked potentials in the brain. *Multivariate Behavioral Research*, 29, 237–262.
- Hyder, F., Shulman, R. G., & Rothman, D. L. (1998). A model for the regulation of cerebral oxygen delivery. *Journal of Applied Physiology*, 85, 554–564.
- Ito, T. A., & Bartholow, B. D. (2009). The neural correlates of race. *Trends in Cognitive Sciences*, 13, 524–531.
- Ito, T. A., & Urland, G. R. (2003). Race and gender on the brain: Electrocortical measures of attention to the race and gender of multiply categorizable individuals. *Journal of Personality and Social Psychology*, *85*, 616–626.
- Ito, T. A., & Urland, G. R. (2005). The influence of processing objectives on the perception of faces: An ERP study of race and gender perception. *Cognitive, Affective,* & Behavioral Neuroscience, 5(1), 21–36.
- Jerónimo, R., Volpert, H. I., & Bartholow, B. D. (2015). *Event-related potentials reveal early attention bias for negative, unexpected behavior.* Manuscript submitted for publication.
- Jones, E. E. (1990). Interpersonal perception. New York: W. H. Freeman.
- Jones, E. E., & McGillis, D. (1976). Correspondent inferences and the attribution cube: A comparative appraisal. In J. H. Harvey, W. J. Ickes, & R. F. Kidd (Eds.), *New directions in attribution research* (Vol. 1, pp. 389–420). Hillsdale, NJ: Erlbaum.
 Kotamont L. Vandekarschous, M. Ma, N. Van Hoack, N. & Van Overrulle, F.
 - Kestemont, J., Vandekerckhove, M., Ma, N., Van Hoeck, N., & Van Overwalle, F. (2013). Situation and person attributions under spontaneous and intentional instructions: An fMRI study. Social Cognitive and Affective Neuroscience, 8(5), 481–493.
 - Kutas, M., & Hillyard, S. A. (1980). Reading senseless sentences: Brain potentials reflect semantic incongruity. *Science*, 207(4427), 203–205.
- 40 semantic incongruity. Science, 207(4427), 205–205.
 41 Lieberman, M. D. (2007). Social cognitive neuroscience: A review of core processes. Annual Review of Psychology, 58, 259–289.
- 42 McArthur, L. Z. (1972). The how and what of why: Some determinants and consequen-43 ces of causal attribution. *Journal of Personality and Social Psychology*, 22, 171–193.

1

2

3

4

5

6

7

8

9

0

11

12

13

14

15

16

17

18

19

20

21

22

23

24

25

26

27

28

29

30

31

32

36

37

38

Perceiving Persons 31

| Macrae, C. N., & Bodenhausen, G. V. (2000). Social cognition: Thinking categorically | 1 |
|--|--------|
| about others. Annual Review of Psychology, 51(1), 93-120. | 2 |
| Maurer, D., Le Grand, R., & Mondloch, C. J. (2002). The many faces of configural | 3 |
| processing. Trends in Cognitive Sciences, 6(6), 255–260. | 4 |
| Meissner, C. A., & Brigham, J. C. (2001). Thirty years of investigating the own-race bias | 5 |
| in memory for faces: A meta-analytic review. Psychology, Public Policy, and Law, 7(1), 3. | |
| Mervis, C. B., & Rosch, E. (1981). Categorization of natural objects. Annual Review of Psychology, 32(1), 89–115. | 6 7 |
| Mitchell, J. P. (2006). Mentalizing and Marr: An information processing approach to the study of social cognition. <i>Brain Research</i> , 1079(1), 66–75. | 8 9 |
| Mitchell, J. P., Heatherton, T. F., & Macrae, C. N. (2002). Distinct neural systems | |
| subserve person and object knowledge. Proceedings of the National Academy of Sciences | 0 |
| of the United States of America, 99(23), 15238–15243. | 11 |
| Montalan, B., Veujoz, M., Boitout, A., Leleu, A., Camus, O., Lalonde, R., & Rebaï, | 12 |
| M. (2013). Investigation of effects of face rotation on race processing: An ERPs | 13 |
| study. Brain and Cognition, 81, 360–369. | 14 |
| Mouchetant-Rostaing, Y., & Giard, M. H. (2003). Electrophysiological correlates of | 15 |
| age and gender perception on human faces. <i>Journal of Cognitive Neuroscience</i> , 15(6), 900–910. | 16 |
| Mouchetant-Rostaing, Y., Giard, M. H., Bentin, S., Aguera, P. E., & Pernier, J. (2000). | 17 |
| Neurophysiological correlates of face gender processing in humans. European Journal | 18 |
| of Neuroscience, 12(1), 303–310. | 19 |
| Nieuwenhuis, S., Aston-Jones, G., & Cohen, J. D. (2005). Decision making, the P3, | 20 |
| and the locus coeruleus-norepinephrine system. Psychological Bulletin, 131, 510. | 21 |
| Ofan, R. H., Rubin, N., & Amodio, D. M. (2014). Situation-based social anxiety | 22 |
| enhances the neural encoding of faces: Evidence from an intergroup context. Social | 23 |
| Cognitive and Affective Neuroscience, 9, 1055–1061. | 24 |
| Olson, J. M., Roese, N. J., & Zanna, M. P. (1996). Expectancies. In E. T. Higgins & | 25 |
| A. W. Kruglanski (Eds.), Social psychology: Handbook of basic principles (1st ed., pp. | 26 |
| 21-238). New York: Guilford Press. | |
| Osterhout, L., Bersick, M., & McLaughlin, J. (1997). Brain potentials reflect violations | 27 |
| of gender stereotypes. Memory & Cognition, 25(3), 273-285. | 28 |
| Pascalis, O., de Haan, M., & Nelson, C. A. (2002). Is face processing species-specific | 29 |
| during the first year of life? Science, 296(5571), 1321-1323. | 30 |
| Peeters, G., & Czapinski, J. (1990). Positive-negative asymmetry in evaluations: The | 31 |
| distinction between affective and informational negativity effects. European Review | 32 |
| of Social Psychology, 1(1), 33–60. | 33 |
| Phelps, E. A., O'Connor, K. J., Cunningham, W. A., Funayama, E. S., Gatenby, J. C., | 34 |
| & Gore, J. C. (2000). Performance on indirect measures of race evaluation predicts | 35 |
| amygdala activation. Journal of Cognitive Neuroscience, 12, 729–738. | 36 |
| Pruitt, D. J., & Insko, C. A. (1980). Extension of the Kelley attribution model: The | 37 |
| role of comparison-object consensus, target-object consensus, distinctiveness, and consistency. <i>Journal of Personality and Social Psychology</i> , 39, 39–58. | |
| Raichle, M. E., MacLeod, A. M., Snyder, A. Z., Powers, W. J., Gusnard, D. A., & | 38 |
| Shulman, G. L. (2001). A default mode network of brain function. <i>Proceedings of the</i> | 39 |
| National Academy of Sciences of the United States of America, 98, 676–682. | 40 |
| Ratner, K. G., & Amodio, D. M. (2013). Seeing "us vs. them": Minimal group effects | 41 |
| on the neural encoding of faces. Journal of Experimental Social Psychology, 49(2), | 42 |
| 298–301. | 43 |

Proof

| Reeder, G. D., & Brewer, M. B. (1979). A schematic model of dispositional attribution in interpersonal perception. <i>Psychological Review</i> , <i>86</i> (1), 61. | 1 |
|--|---|
| Rhodes, G., Brake, S., Taylor, K., & Tan, S. (1989). Expertise and configural coding in face recognition. <i>British Journal of Psychology</i> , 80(3), 313-331. | 5 |
| Roese, N. J., & Sherman, J. W. (2007). Expectancy. In A. W. Kruglanski & E. T Higgins (Eds.), <i>Social psychology: Handbook of basic principles</i> (2nd ed., pp. 91–115) New York: Guilford Press. | |
| Ross, L. D. (1977). The intuitive psychologist and his shortcomings: Distortions in the attribution process. In L. Berkowitz (Ed.), <i>Advances in experimental social psychology</i> (Vol. 10, pp. 173–220). New York: Academic Press. | |
| Saxe, R., & Powell, L. J. (2006). It's the thought that counts: Specific brain regions for one component of theory of mind. <i>Psychological Science</i> , 17, 692–699. | r |
| Schupp, H. T., Cuthbert, B. N., Bradley, M. M., Cacioppo, J. T., Ito, T., & Lang, P. J (2000). Affective picture processing: The late positive potential is modulated by motivational relevance. <i>Psychophysiology</i> , 37(2), 257–261. | |
| Senholzi, K. B., & Ito, T. A. (2013). Structural face encoding: How task affects the N170's sensitivity to race. Social Cognitive and Affective Neuroscience, 8(8), 937–942. | |
| Skowronski, J. J., & Carlston, D. E. (1989). Negativity and extremity biases in impression formation: A review of explanations. <i>Psychological Bulletin</i> , 105(1), 131.Srull, T. K., & Wyer, R. S. (1989). Person memory and judgment. <i>Psychological Review</i> | |
| <i>96</i> , 58–83. | |
| Stangor, C., & McMillan, D. (1992). Memory for expectancy-congruent and expectancy-incongruent information: A review of the social and social developmenta | |
| literatures. Psychological Bulletin, 111(1), 42. | c |
| Sutton, S., Braren, M., Zubin, J., & John, E. R. (1965). Evoked potential correlates o stimulus uncertainty. <i>Science</i> , 150, 1187–1188. | t |
| Tajfel, H., Billig, M. G., Bundy, R. P., & Flament, C. (1971). Social categorization | 1 |
| and intergroup behaviour. European Journal of Social Psychology, 1, 149–178. | |
| Tajfel, H., & Turner, J. C. (1986). The social identity theory of inter-group behavior | |
| In S. Worchel & L.W. Austin (Eds.), <i>Psychology of intergroup relations</i> . Chicago Nelson-Hall. | : |
| Van Bavel, J. J., Packer, D. J., & Cunningham, W. A. (2011). Modulation of the fusiform face area following minimal exposure to motivationally relevant faces Evidence of in-group enhancement (not out-group disregard). <i>Journal of Cognitive</i> Numerican 22, 2242, 2254. | : |
| Neuroscience, 23, 3343–3354. Ven Berleum, L. L. Ven Den Brink, D. Terink, C. M. Ken M., & Hennert, B. (2008). | |
| Van Berkum, J. J., Van Den Brink, D., Tesink, C. M., Kos, M., & Hagoort, P. (2008) The neural integration of speaker and message. <i>Journal of Cognitive Neuroscience</i> 20(4), 580–591. | |
| Van Duynslaeger, M., Sterken, C., Van Overwalle, F., & Verstraeten, E. (2008). EEC components of spontaneous trait inferences. <i>Social Neuroscience</i> , 3(2), 164–177. | j |
| Vonk, R., & Van Knippenberg, A. (1994). The sovereignty of negative inferences Suspicion of ulterior motives does not reduce the negativity effect. <i>Social Cognition</i> 12, 169–186. | |
| Walker, P. M., & Hewstone, M. (2008). The influence of social factors and implici racial bias on a generalized own-race effect. <i>Applied Cognitive Psychology</i> , 22(4) 441–453. | |
| Walker, P. M., Silvert, L., Hewstone, M., & Nobre, A. C. (2008). Social contact and other-race face processing in the human brain. Social Cognitive and Affective Neuroscience, 3(1), 16–25. | |
| | |

Perceiving Persons 33

- Wang, L., Ma, Q., Song, Z., Shi, Y., Wang, Y., & Pfotenhauer, L. (2011). N400 and the activation of prejudice against rural migrant workers in China. *Brain Research*, *1375*, 103–110.
- White, K. R., Crites, S. L., Taylor, J. H., & Corral, G. (2009). Wait, what? Assessing stereotype incongruities using the N400 ERP component. *Social Cognitive and Affective Neuroscience*, 4(2), 191–198.
- Willingham, D. T., & Dunn, E. W. (2003). What neuroimaging and brain localization can do, cannot do and should not do for social psychology. *Journal of Personality and Social Psychology*, 85, 662–671.
- Willis, J., & Todorov, A. (2006). First impressions: Making up your mind after a 100-ms exposure to a face. *Psychological Science*, *17*(7), 592–598.
- Ybarra, O. (2002). Naïve causal understanding of valenced behaviors and its implications for social information processing. *Psychological Bulletin, 128,* 421.
- Ybarra, O., Schaberg, L., & Keiper, S. (1999). Favorable and unfavorable target expectancies and social information processing. *Journal of Personality and Social Psychology*, 77(4), 698.
- Yin, R. K. (1969). Looking at upside-down faces. *Journal of Experimental Psychology*, 81(1), 141–145.
- Young, S. G., & Hugenberg, K. (2010). Mere social categorization modulates identification of facial expressions of emotion. *Journal of Personality and Social Psychology*, 99, 964–977.
- Young, S. G., Hugenberg, K., Bernstein, M. J., & Sacco, D. F. (2012). Perception and motivation in face recognition: A critical review of theories of the cross-race effect. *Personality and Social Psychology Review*, 16(2), 116–142.
- Zarate, M. A., & Smith, E. R. (1990). Person categorization and stereotyping. Social Cognition, 8(2), 161–185.
- Zebrowitz, L. A., & Montepare, J. M. (2008). Social psychological face perception: Why appearance matters. *Social and Personality Psychology Compass*, 2, 1497–1517.
- Zheng, X., & Segalowitz, S. J. (2014). Putting a face in its place: In-and out-group membership alters the N170 response. *Social Cognitive and Affective Neuroscience*, 9, 961–968.